





Trade & Transport Panel Discussion

Thursday, February 28, 2019
New Orleans



SMA Members
























































- 27 steel producing members (EAF and rolling mills)
- EAF producers represent almost 70% of U.S. domestic steel production
- Operations in 43 U.S. states
- 105 congressional districts
- Over 100 associate members



Products We Produce
















Raw Materials We Use


















SMA's Work CBP, Brokers, & River System

Tuesday, February 17, 2015

U.S. Army Corps of Engineers Regional Planning and Environment Division, South Coastal Environmental Compliance Section c/o Mark Lahare P.O. Box 60267 New Orleans, LA 70160-0267

Dear Mr. Lahare,

On behalf of the member companies of the Steel Manufacturers Association (SMA), I write to convey the SMA's strong support for the Inner Harbor Navigation Canal (IHNC) Lock Replacement project. SMA is the primary trade association for North America's electric arc furnace steel producers. SMA's 31 member companies account for over seventy-five percent of total domestic steel production. We are the largest steel industry trade association in North America. We count among our members Nucor Steel, ArcelorMittal, and SSAB.

The IHNC provides a critical link between the Gulf Intracoastal Waterway and the Mississippi River. Many of SMA's members rely upon this waterway for the movement of steelmaking raw materials and finished steel products.

Philip K. Bell



SMA's

3.5 MT Shift to Domestic Industry

U.S. Market Supply of Steel Mill Products All Grades (Quantities in Short Tons)

ltem	January - October 2018		YTD Change		
item	2017	2018	Tons	Percentage	
Domestic Mill Shipments	76,138, 524	79,643,381	3,504,857	4.6%	1
Total Imports	32,913,901	29,448,905	-3,464,996	-10.5%	
Semi-Finished	7,402,898	7,354,302	-48,596	-0.7%	
Finished	25,511,003	22,094,603	-3,416,400	-13.4%	
Total Exports	8,892,555	7,656,355	-1,236,200	-13.9%	
Apparent Steel Supply	92,756,972	94,081,629	1,324,657	1.4%	1
Import Share of Domestic Market (%)	27.50%	23.50%	-4.0	-14.6%	

Source: United States Department of Commerce



Summary of Steel Mill Goods Import Volumes

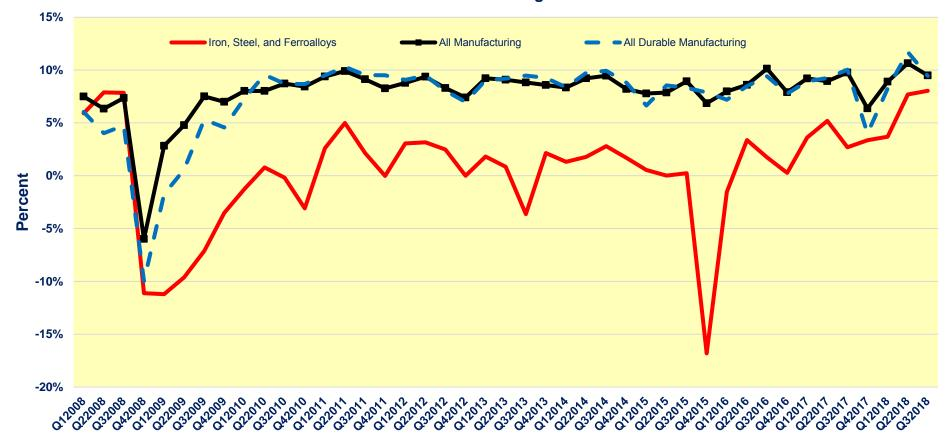
Top 15
Steel Mill Goods
Ports

	#	CBP Port District	11 Months t	Ranking		
			2017	2018	2017	2018
	1	Houston-Galveston, TX	7,198,975	6,719,603	#1	#1
	2	Detroit, MI	3,548,410	3,592,670	#3	#2
	3	Mobile, AL	3,638,340	3,125,313	#2	#3
	4	Los Angeles, CA	2,688,211	2,756,385	#5	#4
	5	Philadelphia, PA	2,961,638	2,404,398	#4	#5
	6	Laredo, TX	1,745,814	1,668,768	#7	#6
	7	New Orleans, LA	2,040,578	1,455,867	#6	#7
	8	Chicago, IL	1,332,378	1,068,396	#8	#8
	9	Columbia-Snake, OR	927,160	1,067,830	#10	#9
	10	Buffalo, NY	1,068,683	885,477	#9	#10
	11	Savannah, GA	820,537	619,188	#11	#11
	12	Cleveland, OH	555,524	472,761	#13	#12
	13	Tampa, FL	390,221	330,931	#15	#13
	14	Pembina, ND	256,233	327,879	#19	#14
	15	Boston, MA	325,120	299,661	#17	#15
		2018 Top 15 Total	29,499,839	26,797,144	(2,	702,695.44)
		USA TOTAL	33,053,152	29,681,846	(3,	371,305.42)

Source: USITC Data Web

Steel Industry Profits

After-Tax Profits As A Percentage Of Net Sales

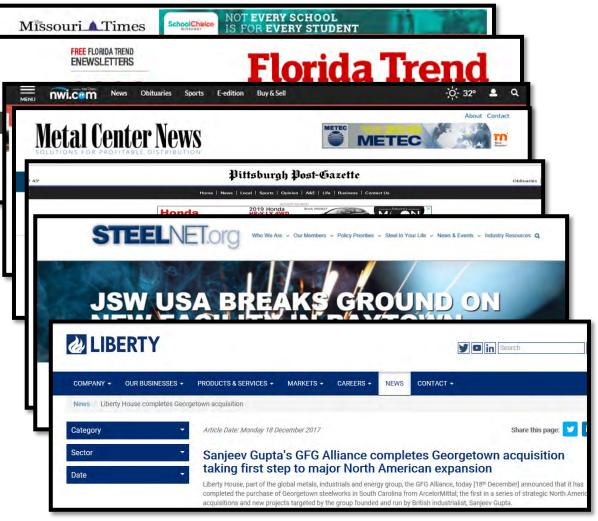


Period





Major CAPEX Announcements





Since January 1, 2017 over \$10B USD in new steel industry investment announced

Sources: Media Outlets, Company Websites



U.S. Carbon Scrap Exports

#	U.S. Carbon Steel Scrap Exports*	2017	Jan-Nov 2017	Jan-Nov 2018
1	Turkey	3,635,585	3,266,790	3,226,222
2	Taiwan	1,256,025	1,134,841	1,660,582
3	Mexico	1,544,051	1,491,929	1,641,799
4	Vietnam	656,898	551,007	957,215
5	Korea	523,367	463,674	821,068
6	India	655,413	619,422	793,551
7	Bangladesh	647,026	610,665	774,940
8	Egypt	400,273	400,273	652,562
9	Canada	608,967	555,986	554,770
10	Thailand	537,647	500,378	474,405
	Rest of World	3,293,282	3,016,021	2,932,847

Sources: U.S. Census Bureau via the U.S. International Trade Commission, ISRI



*Denominated in metric tons (tonnes)

Thank You

Philip K. Bell **President** Steel Manufacturers Association 1150 Connecticut, Ave. NW, Ste. 1125 Washington, D.C. 20036 (202) 296-1515 bell@steelnet.org







